



MECHANICAL ENGINEERING
DEPARTMENT

# STUDENT STUDY GUIDE

DIPLOMA IN MECHANICAL ENGINEERING (MANUFACTURING)

### TABLE OF CONTENT

No	ITEMS	PAGE
1.	Preface	3
2.	Background of Politeknik Muadzam Shah	5
3.	Vision and Mission	6
4.	Organizational Chart of Politeknik Muadzam Shah	7
5.	Introduction to Outcome Based Education (OBE)	9
6.	Introduction to Engineering Technology Accreditation Council (ETAC)	15
7.	Mechanical Engineering Department	1
	7.1 Background Mechanical Engineering Department	17
	7.2 Mechanical Engineering Department Organization	16
	7.2 Floor Plan	18
	7.4 Staff Information	19
	7.5 Laboratory Facilities	23
	7.6 Others Facilities	26
8.	Diploma in Mechanical Engineering (Manufacturing)	
	8.1 Synopsis	29
	8.2 Programme Aim	30
	8.3 Programme Learning Outcome	31
	8.4 Programme Structures	32
	8.5 Synopsis & Course Learning Outcome (CLO) for all courses	34
9.	Student Facilities	
	9.1 Accidents	53
	9.2 Sports & Cultural	54
	9.3 Unit of Psychology & Career (UPK)	55
	9.4 Academic Advisor	56
	9.5 Assessment	57
	9.6 Graduate	61
	9.7 Alumni	62
	9.5 Industrial Training	63
10.	Conclusion	65

### PREFACE



Bismillahirrahmanirrahim Assalamualaikum and Salam Sejahtera.

Dear Students,

Welcome to our beautiful and cosy campus of Politeknik Muadzam Shah (PMS). Our students come from all walks of life and various backgrounds. It is our commitment at PMS to help you, as an adult learner, succeed in upgrading yourself and achieve the right balance holistically.

The world faces dynamic changes in technology and business at amazing speed. To sustain our economy, the Malaysian workforce needs to continuously upgrade itself to acquire new skills and knowledge so as to stay relevant. Striking a good balance between your studies and co-curricular activities, I do believe that PMS will broaden your views about tertiary education and guide you to enhance your future career.

The rapid changes around the globe demands educational institutions to be dynamic and responsive towards the technological changes around the world. To accommodate such requirement, the courses offered by the Mechanical Engineering, Commerce, Information Technology & Communication, Design & Visual Communication as well as Tourism & Hospitality Departments. PMS are designed to produce graduates who are creative, innovative and possess towering personality. In order for PMS to achieve its intended target, we have well-trained lecturer whom are able to assist and facilitate the students in their learning as well as their holistic education.

We are so pleased that you are here. Best wishes and welcome to PMS!

HAJI CHE ALIAS BIN YUSOF Director Politeknik Muadzam Shah

### PREFACE



Assalamualaikum and Salam Sejahtera.

Dear Students,

Welcome to the new academic year in Mechanical Department of Politeknik Muadzam Shah (PMS). I wish you a successful and enjoyable in this semester.

This handbook had been prepared for the current and prospective for mechanical department students. It outlines the knowledge, skills and outcomes of all the programmes curriculum develops for its graduates. Currently, we offer Diploma of Mechanical Engineering (Product Design)-DRP, Diploma Mechanical Engineering (Automation)-DMA, Diploma of Mechanical Engineering (Automotive Manufacturing Design)-DRA and Diploma of Mechanical Engineering (Manufacturing)-DTP. In order for the students to graduate, the four categories of courses are to be completed – compulsory, common core, discipline and elective. We also provide the necessary facilities such as Advance Manufacturing Lab, Welding Workshop, fitting and Machining workshop and others. Beside we also have support Centre and Wi-Fi connections to realize the learning potential of students.

All the lecturers look forward in seeing all you and we hope that your presence here will make Mechanical Engineering Department more interesting and lively. We believe that you are able to contribute to the better image and excellence of the department. Studying in PMS will be one of the most exciting and memorable time in your life. Good Luck!

Wassalam.

MOHD HELMI BIN SALLEH
Head of Department
Mechanical Engineering
Politeknik Muadzam Shah

### POLITEKNIK MUADZAM SHAH BACKGROUND PMS

PMS is the 19th polytechnic established under the Malaysian Ministry of Education. Established on 1 August 2003, PMS provides Educational Services (PPP) in the fields of Information & Communication Technology, Trade, Mechanical Engineering, Design & Visual Communication and Tourism & Hospitality to SPM graduates or equivalent and Polytechnic / Community College Certificate graduates at the diploma.

The main role of PMS is to provide semi-professional workforce in the fields of Information & Communication Technology, Trade, Mechanical Engineering, Design & Visual Communication and Tourism & Hospitality offered at the diploma level to graduates of the Malaysian Certificate of Education, Malaysian Certificate of Education (Vocational), Community College, Polytechnic Certificate, Matriculation Certificate and others.

The driving force of PMS, which consists of lecturers and staff, always join hands to carry the trust to achieve the government's desire to make Malaysia Advanced in 2020. The development of the country's human capital and tertiary education that is relevant to the needs of the market is the main motto of this institution.

**THANKYOU** 

# POLITEKNIK MUADZAM SHAH VISION & MISSION

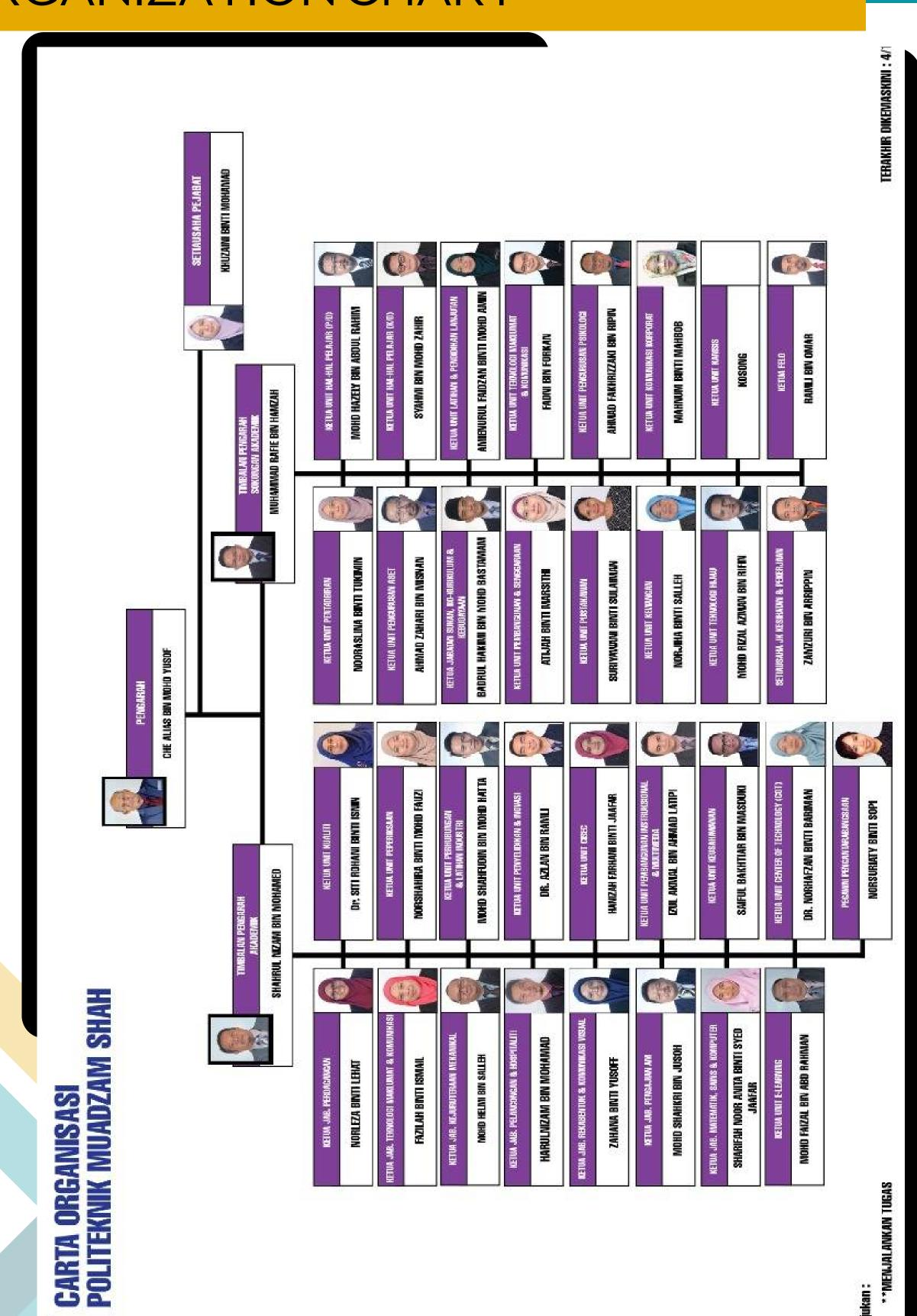


To be the Leading-Edge TVET Instituition



- To provide wide access to quality and recognised TVET programmes
  - To empower communities throught lifelong learning
- To develop holistic, entrepreneurial and balanced graduates
- To capitalise on smart partnership with stakeholders

# POLITEKNIK MUADZAM SHAH ORGANIZATION CHART





### OUTCOMEBASEDEDUCATION

### OBE

Ministry of Education, Malaysian Qualification Agency (MQA) and related professional bodies require all programs offered by Institution of Higher Learnings to adopt the Outcome Based Education approach in their teaching and learning activities. This is in line with the paradigm shift mooted by the Ministry of Higher Education to enhance the quality of education in Malaysia.

Outcome-based education (OBE) is an educational approach that focuses on what students are able to do upon completion of a course. All curriculum and teaching decisions are made based on how best to facilitate the desired outcome. The term outcomes in this matter would be a set of values or 'wish list' on what students should acquire upon their educational program completion. Outcome-based education is designed so that "all students are equipped with the knowledge, skills and qualities needed to be successful after they exit the educational system" (Spady, 1994, p. 9).

In brief, OBE answers the following questions:

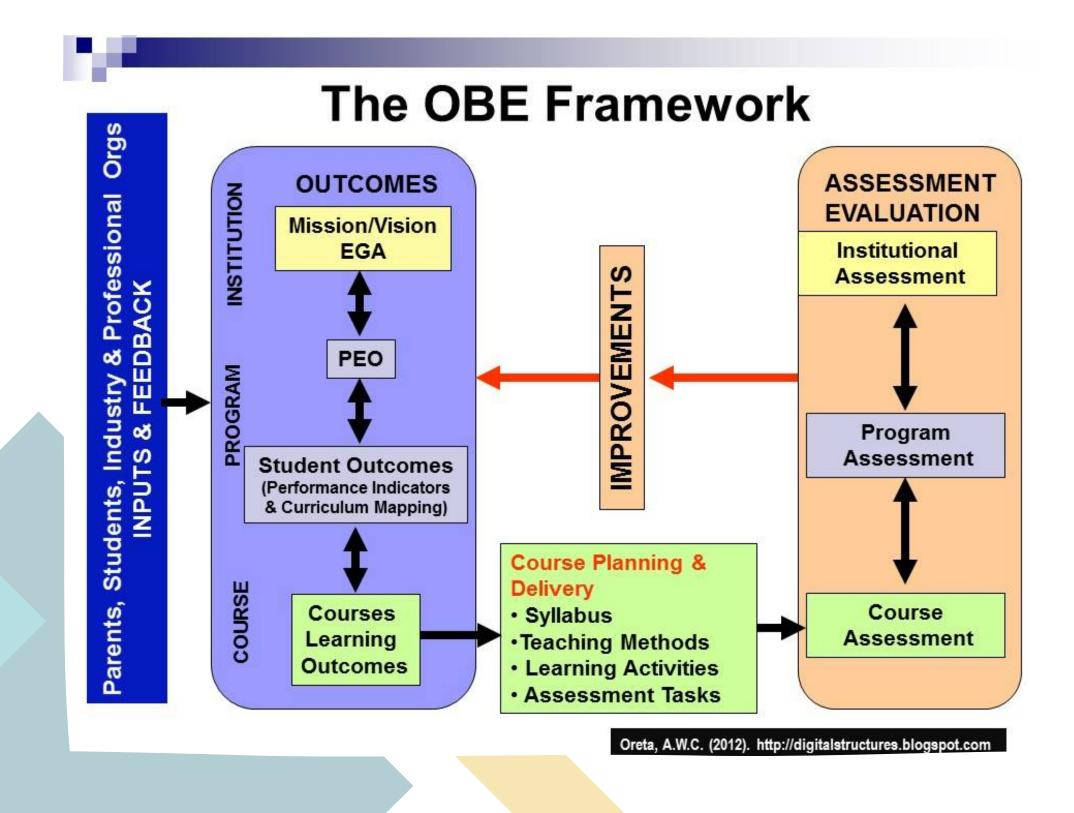
What must the student learn?

What do the teachers or lecturers want the student to learn?

How does what student learn affect the overall educational outcome?

How do the teachers or lecturers make sure that the students learn what they are intended to learn?

Thus, OBE outlines the guidance for planning, delivering and evaluating teaching and learning activities to achieve the results expressed in terms of individual student learning outcomes as shown in below.



### OUTCOMEBASEDEDUCATION

### OBE

**OBE** is an internationally practised educational model that focuses on the measure-ment of student outcomes and the implementation of corrective measures to over-come deficiencies in course delivery methods / assessment / student attitude, etc.

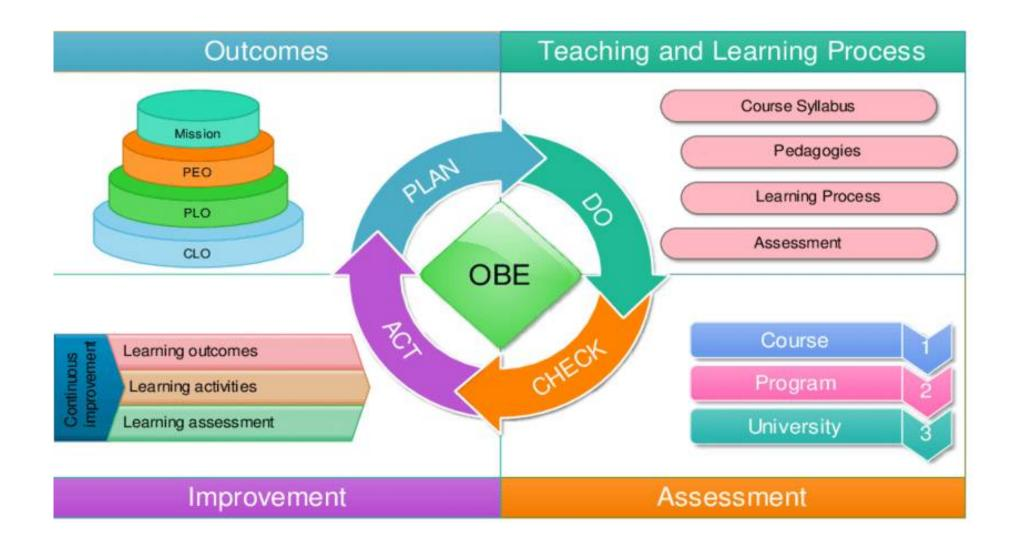
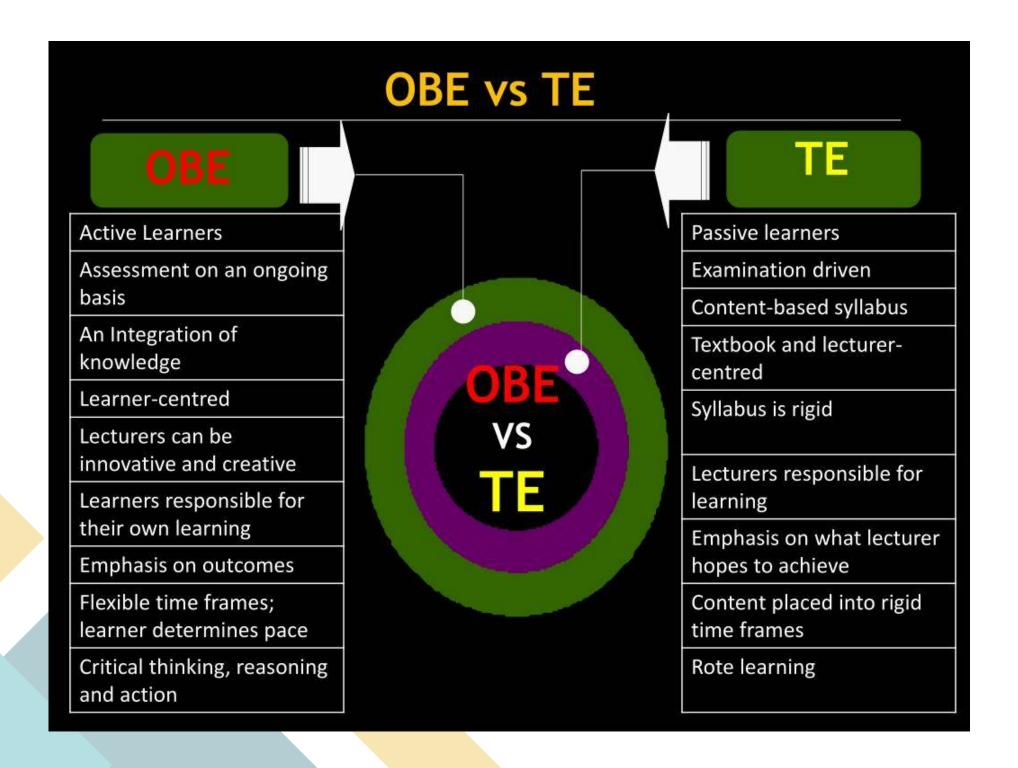


Figure below shows the comparison between **Outcome Based Education (OBE) and Traditional Education (TE)** 



# OUTCOME BASED EDUCATION OBE EDUCATIONAL FRAMEWORK



Programme Educational Objectives (PEO):

The broad statements that describe the career and professional accomplishments which the program is preparing graduates to achieve.



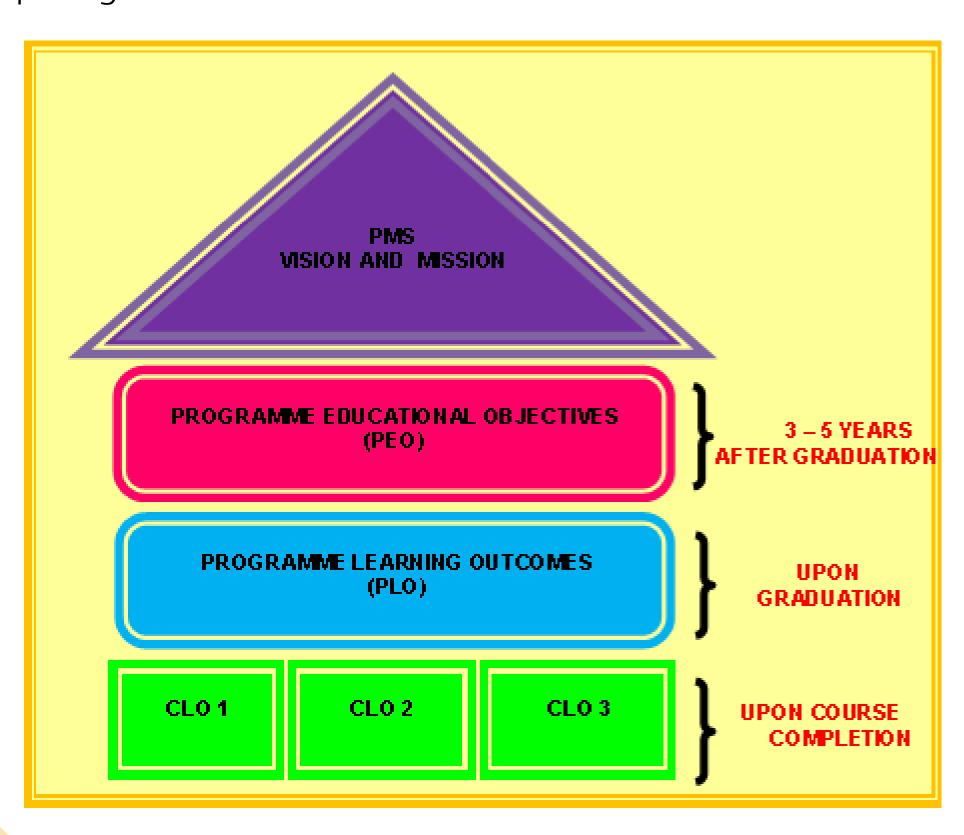
Programme Learning Outcomes (PLO):

The statements that describe what students are expected to know and able to perform or attain in terms of skills, knowledge and behaviour or attitude by the time of graduation.



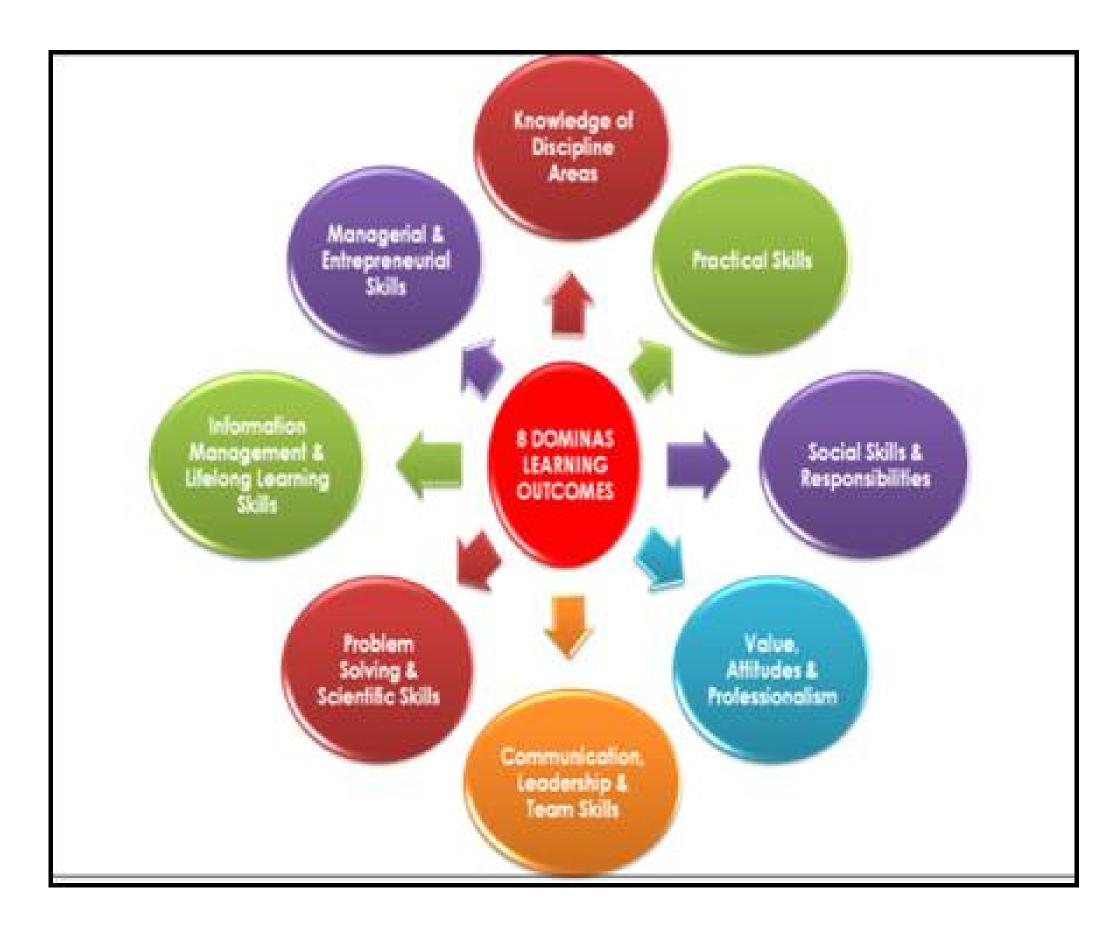
Course Learning Outcomes (CLO):

The statements that describe the specification of what a student should learn upon completing a course.



# OUTCOME BASED EDUCATION FORMATION OF LEARNING OUTCOMES

The achievement of our students is measured by learning outcomes. These learning outcomes should specify the competencies acquired by students upon completion of their studies. Donnelly, K (2007) mooted that outcomes cater to the understandings, dispositions and capabilities which are the personal and intellectual qualities to be possessed by each student. The outcomes are developed throughout the students' learning span. These features are contained in the 8 domains of learning outcomes:



# OUTCOME BASED EDUCATION THREE MAIN STAGES IN TEACHING AND LEARNING PROCESS

In general, OBE concept divides teaching and learning activities into three parts, namely:

- i. Planning,
- ii. Implementation and
- iii. Assessment

At the **planning stage**, learning outcomes should be determined in advance by taking into account what students can do after attending a teaching process.

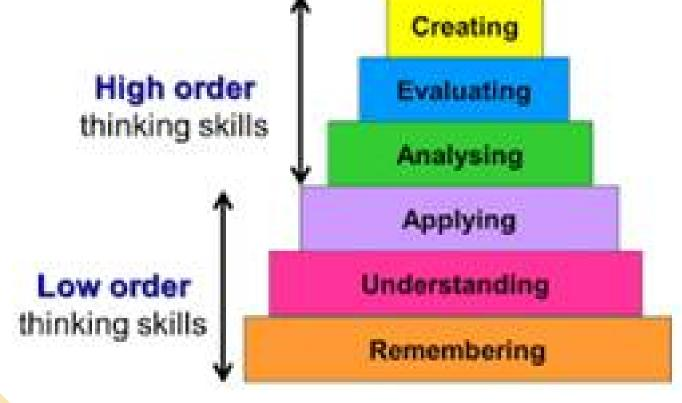
At the **implementation stage**, the teaching and learning activities should be designed to achieve the specified learning outcomes.

Finally, the **assessment** is to be determined where it measures how far students have achieved the specified learning outcomes and assessment provides input to continuously improve the teaching and learning process.

#### Towards the future of OBE:

- 1. Courses will help students to want, passionately, to do things, rather than just 'be able to' do things.
- 2.Assessment will assess whether students actually and spontaneously achieve the outcomes, rather than just 'being able to'
- 3. Outcomes will include values and principles and purposes as well as abilities.

In conclusion, the call for accountability is inevitably one of the reasons that lead to the introduction of OBE in Politeknik Muadzam Shah. All parties need to make necessary changes, modifications, and improvements in the light of the changes aimed. The roles of curriculum, lecturers or instructors and assessment must gear the students towards the intended outcomes.







# Engineering Technology Accreditation Council INTRODUCTION TO ETAC

The Engineering Technology Accreditation Council (ETAC) is a delegated body by the Board of Engineers Malaysia. ETAC started as a Protem Council in 2011 in order to provide a smooth transition in the accreditation of Engineering Technology and Engineering Technician education programmes. The Protem ETAC initially focused on the Sydney Accord based education programmes, and obtained the approval of its inaugural Engineering Technology Accreditation Manual by the BEM in 2015. With the 2015 amendment to the Registration of Engineers Act 1967, the BEM established a 21-person ETAC, comprising the seven groupings (BEM, learned bodies, industry/employer, Public Services Department (PSD), Malaysian Qualification Agency (MQA), Ministry, and public representatives) in 2015 as the only recognized accrediting body for engineering technology bachelor degree, engineering diploma and engineering technology diploma programmes offered in Malaysia.

The ETAC was instrumental in ensuring Malaysia's accredited engineering technology bachelors' degree, engineering diploma and engineering technology diploma programmes are substantially equivalent to the engineering degrees of the signatories of the Sydney Accord (SA) and Dublin Accord (DA). This will ensure that through its accreditation process, the qualities of graduates of accredited programmes meet global standards. Accredited programmes are placed in the ETAC and MQA registers. BEM-ETAC is in the process of joining the Sydney and Dublin Accords. It is hoped that by July 2017 BEM-ETAC will be accepted as a Provisional Signatory for both Accords. In becoming signatory to these Accords BEM-ETAC will be able to ensure Malaysian engineering technology and technician graduates meet an international standard. It will accord for mutual recognition of engineering technology degrees and diplomas and their graduates across the member countries. The same education standards for engineering technology and technician for all member countries is maintained through the guidelines provided by the International Engineering Alliance (IEA www.ieagreements.org) custodian of the SA and DA. ETAC is determined to uphold the high standard of accreditation process, on behalf of BEM, to become the main catalyst for change in Malaysia and the region.

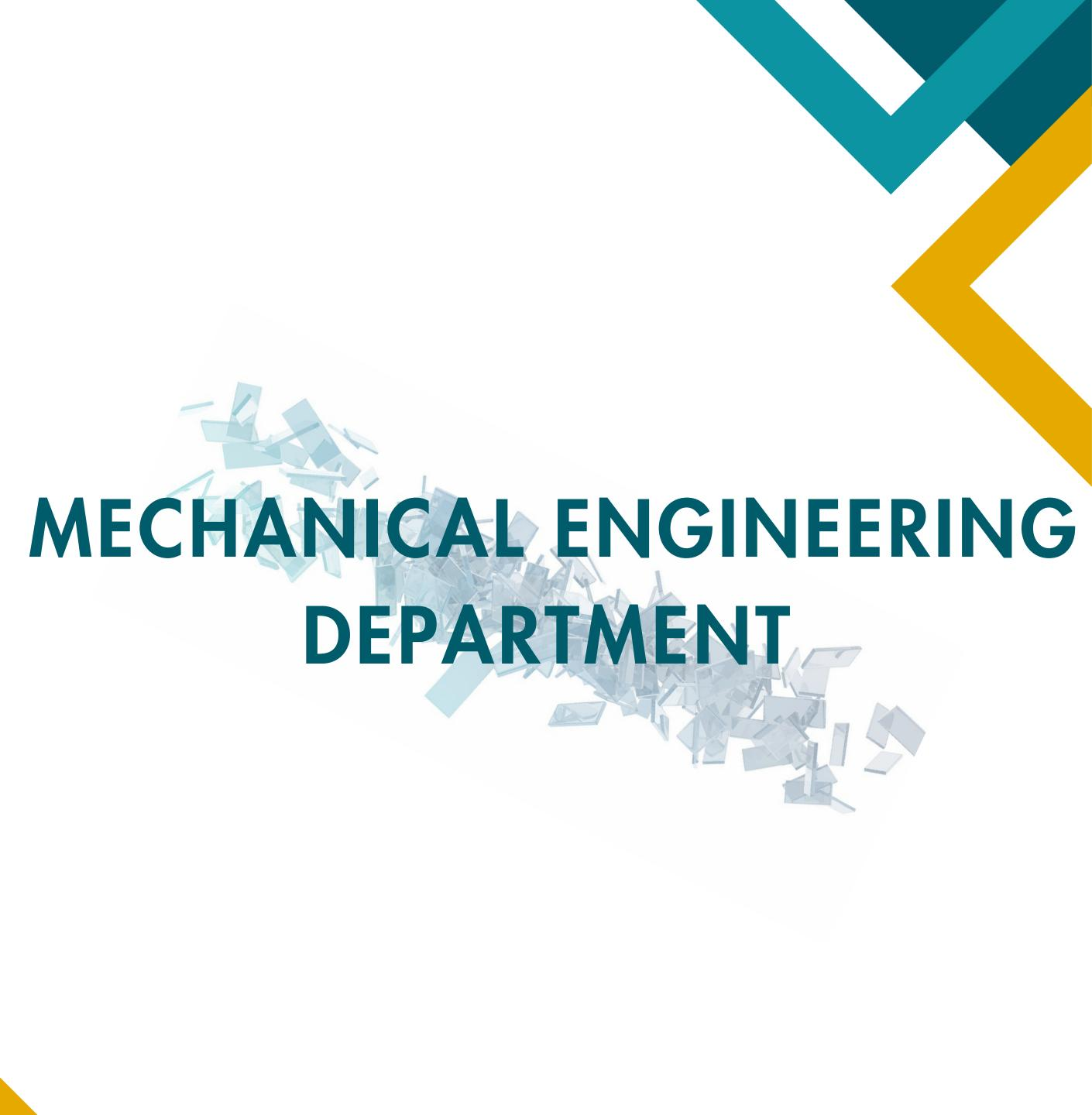
#### **ACCREDITATION OBJECTIVES**

The objectives of ETAC are to ensure:

- 1.The graduates of the accredited engineering programs meet the minimum academic requirements to be registered as graduate engineer with BEM.
- 2.The Continual Quality Improvement (CQI) is being practiced by Institutions of Higher Learning (IHLs). Accreditation may also serves as a tool to benchmark engineering programs offered by IHLs in Malaysia.

#### ADVANTAGES FOR STUDENT AND ORGANIZATION

- 1. Assurance that the diploma programs offered meet the high standards set by ETAC.
- 2. Enable students to further studies at local or overseas institutions.
- 3. Institution will be given opportunities to offer technology and TVET programs.
- 4. Graduates with diploma in engineering will be acce



# MECHANICAL ENGINEERING DEPARTMENT BACKGROUND

Mechanical Engineering Department (JKM) was established at the Polytechnic Muadzam Shah at the end of November 2010. It's establishment is in line with the movements of the Campus PMS operations while the permanent campus. There are four diploma programs offered in this polytechnic:

- 1. Diploma of Mechanical Engineering (Automation)
- 2. Diploma of Mechanical Engineering (Product Design)
- 3. Diploma of Mechanical Engineering (Automotive Manufacturing Design)
- 4. Diploma of Mechanical Engineering (Manufacturing)

The entire programs will take six semesters to complete, relatively five academic semesters at the polytechnics and one semester of industrial training at relevant industries during the final semester. The department consists a Head of Department, Heads of Program and academic lecturers. Lecturers allocated for each program based on their background, expertise and experiences.




# MECHANICAL ENGINEERING DEPARTMENT FLOOR PLAN



# MECHANICAL ENGINEERING DEPARTMENT ORGANIZATIONAL CHART





### MECHANICAL ENGINEERING DEPARTMENT HEAD OF DEPARTMENT & SUPPORTING STAFF



#### **MOHDHELMIBINSALLEH**

Position: Head of Department Mechanical

Engineering

Grade: DH48

Qualification: Sarjana Pendidikan Teknik &

Vokasional (UTHM), Sarjana Muda Kejuruteraan Mekanikal (KUITTHO)

Email :helmi@pms.edu.my



#### **EN.ZAMRIBINSA'AT**

Position: Administrative Assistant

Grade: N19

Email: zamri@pms.edu.my



#### **EN.AFRIWIZALBINABDULRAHMAN**

Position: Assistant Engineer

Grade: JA29

Email:afriwizal@pms.edu.my



#### EN. MD IZUDDIN BIN ISMAIL

Position: Assistant Engineer

Grade: JA29

Email: izuddin@pms.edu.my

### MECHANICAL ENGINEERING DEPARTMENT

### LIST OF STAFF ACADEMIC STAFF (MANUFACTURING PROGRAMME) - DTP



#### **EN. KHAIRIL BIN CHE MAT**

Position : Head of Program (DTP)

Grade : DH44

Qualification: Ijazah Sarjana Muda Kejuruteraan Mekanikal UTHM

Email : khairil@pms.edu.my



#### DR AZLAN BIN RAMLI

Position : Lecturer Grade : DH52

Qualification : Ijazah Sarjana Muda Kejuruteraan Pembuatan

(Pengurusan) UTeM

Email : azlanramli@pms.edu.my



#### NURUL IZZAH BINTI AB RAHIM

Position : Lecturer Grade : DH48

Qualification : Ijazah Sarjana Muda Kejuruteraan Mekanikal

Email : nurulizzah@pms.edu.my



#### EN. AHMAD RAZIF BIN ABDUL HAMID

Position : Lecturer Grade : DH44

Qualification: Sarjana Muda Kejuruteraan Mekanikal UTHM

Email : razif@pms.edu.my



#### EN. MOHD. HALIM BIN YAKOP

Position : Lecturer Grade : DH44

Qualification: Sarjana Kejuruteraan Pembuatan (Sistem

Pembuatan) UTeM, Ijazah Sarjana Muda Kejuruter-

aan Pembuatan (Pengurusan) UTeM

Email : mohdhalimyakop@pms.edu.my

### MECHANICAL ENGINEERING DEPARTMENT

### LIST OF STAFF ACADEMIC STAFF (MANUFACTURING PROGRAMME) - DTP



#### NORSHAHRIZAN BIN RASIP

Position : Lecturer Grade : DH44

Qualification: Sarjana Muda Kejuruteraan Mekanikal (KUITTHO)

Ijazah Sarjana Pendidikan (Teknikal) (KUITTHO)

Email : norshahrizan@pms.edu.my



#### TS. MOHD ISA BIN ABDUL RAHIM

Position : Lecturer Grade : DH44

Qualification: Sarjana Kejuruteraan Pembuatan (Sistem

Pembuatan) UTeM, Ijazah Sarjana Muda

Kejuruteraan Mekanikal (UTHM).

Email : isa@pms.edu.my



#### PN IZYAN DAYANA BT. JONID

Position : Lecturer Grade : DH44 (M)

Qualification: Sarjana Kejuruteraan Pembuatan (Sistem

Pembuatan) UTeM, Bachelor Engineering Tech-

nology Electrical UNIKL, BMI

Email : izyan@pms.edu.my



#### PN NORSHAHIRA BINTI FAUZI

Position : Lecturer Grade : DH44 (M)

Qualification : Sarjana Kejuruteraan Pembuatan (Sistem

Pembuatan) UTeM,

Email : shahira@pms.edu.my



#### **EN.MOHD AZUAN BIN ABDULLAH**

Position : Lecturer Grade : DH34

Qualification: Diploma Kejuruteraan Mekanikal Serta Pendidikan

KUITTHO

Email : azuan@pms.edu.my



#### EN. MOHD FAIZAL BIN NGAIMON

Position : Lecturer Grade : DH32

Qualification: Diploma Pendidikan Am dengan Kimpalan IPTKL

Email : faizaln@pms.edu.my

# MECHANICAL ENGINEERING DEPARTMENT LABORATORY FACILITIES

NO	ROOM			
1	Design Studio 1			
2	Design Studio 2			
3	Design Studio 3			
4	Design Studio 4			
5	Quality Assurance Lab			
6	Automation Lab			
7	CAD/CAM Lab			
8	Control Engineering Lab			
9	Advance Manufacturing Lab			
10	Project Room and Foundry			
11	Fitting & Machining Workshop			
12	Automotive Workshop			
13	Model Making & Welding Workshop			
14	CAD/CAE Lab			

## MECHANICAL ENGINEERING DEPARTMENT LABORATORY FACILITIES












### MECHANICAL ENGINEERING DEPARTMENT

### LABORATORYFACILITIES







# MECHANICAL ENGINEERING DEPARTMENT OTHER FACILITIES













# MECHANICAL ENGINEERING DEPARTMENT OTHER FACILITIES



Gym













### DIPLOMAINMECHANICALENGINEERING

#### MANUFACTURING

#### **SYNOPSIS**

Diploma in Mechanical Engineering (Manufacturing) Programme is designed as a part of mechanical engineering discipline focusing in manufacturing field. The core discipline courses include Engineering Drawing, Computer Aided Design, and Electrical Technology enhances the student knowledge and capabilities. In order to enrich student manufacturing knowledge, the specialized courses such as Manufacturing System, Manufacturing Workshop Practice, Computer Aided Manufacturing Design, Industrial Robotics, Manufacturing Control, Quality Control, Jigs, Fixtures & Tooling Design, Material Technology and Manufacturing Economy are introduced.

#### **EDUCATIONAL GOAL**

To produce holistic and competent TVET graduates capable of contributing to the nation development.

#### **JOB PROSPECT**

This programme provides the knowledge and skills in Mechanical Engineering field that can be applied to a broad range of careers in Mechanical Engineering. The knowledge and skills that the students acquire from the programme will enable them to participate in the job market as:

- a. Assistant Engineer
- b. Technical Assistant
- C. Assistant Service Manager
- d. Service Advisor
- e.Supervisor
- f. Technician
- g. Technical Instructor or Lecturer
- h. Technical Sales Executive / Engineer
- i.Draughter/Designer
- j.Entrepreneur

### DIPLOMAINMECHANICALENGINEERING

#### MANUFACTURING

#### **PROGRAMME AIM**

The programme believes that every individual has potential and the programme aims to develop adaptable and responsible Senior Assistant Mechanical Engineers to support government's aspiration to increase workforceinengineering related field.

#### PROGRAMME EDUCATIONAL OBJECTIVES (PEO)

The **Diploma in Mechanical Engineering (Manufacturing)** programme should produce Assistant Mechanical Engineers who are:

**PEO1**: Equipped with industry-relevant knowledge and skills in Mechanical Engineering field

**PEO2**: Engaging on lifelong and continuous learning to knowledge and skills.

**PEO3**: Instilled with entrepreneurial skills and mind set in the real working environment.

**PEO4**: Established with strong linkage with society and players in the industry.







### DIPLOMAINMECHANICALENGINEERING

#### MANUFACTURING

#### PROGRAMME LEARNING OUTCOMES (PLO)

Upon completion of the programme, students should be able to:

**PLO1**: Apply knowledge of applied mathematics, applied science, engineering fundamentals and an engineering specialisation as specified in DK1 to DK4 respectively for practical procedures and practices

**PLO2**: Identify and analyse well-defined engineering problems reaching substantiated conclusions using codified methods of analysis specific to their field of activity (DK1 to DK4)

**PLO3**: Design solutions for well-defined technical problems and assist with the design of systems, components or processes to meet specified needs with appropriate consideration for public health and safety, cultural, societal, and environmental considerations (DK5)

**PLO4**: Conduct investigations of well-defined problems; locate and search relevant codes and catalogues, conduct standard tests and measurements

**PLO5**: Apply appropriate techniques, resources, and modern engineering and IT tools to well-defined engineering problems, with an awareness of the limitations (DK6)

**PLO6**: Demonstrate knowledge of the societal, health, safety, legal and cultural issues and the consequent responsibilities relevant to engineering technician practice and solutions to well-defined engineering problems (DK7)

**PLO7**: Iunderstand and evaluate the sustainability and impact of engineering technician work in the solution of well-defined engineering problems in societal and environmental contexts (DK7)

**PLO8**: Understand and commit to professional ethics and responsibilities and norms of technician practice

**PLO9**: Function effectively as an individual, and as a member in diverse technical teams

**PLO10**:Communicate effectively on well-defined engineering activities with the engineering community and with society at large, by being able to comprehend the work of others, document their own work, and give and receive clear instructions

**PLO11**:Demonstrate knowledge and understanding of engineering management principles and apply these to one's own work, as a member or leader in a technical team and to manage projects in multidisciplinary environments

**PLO12**:Recognise the need for, and have the ability to engage in independent updating in the context of specialised technical knowledge

# DIPLOMA IN MECHANICAL ENGINEERING PROGRAMME STRUCTURE

PROGRAMME STRUCTURE FOR DIPLOMA IN MECHANICAL ENGINEERING							
COMPONENTS	COURSE CODE	COURSE	COURSE   CONTACTHOURS			CREDIT HOURS	
			L	Р	T	0	nouks
		SEME STER 1					
	DUE10012	Communicative English 1	1	0	2	0	2
Compulsory	MPU24XX1	Sukan	_ 0	2	0	0	1
	IVIPUZ4AA I	Unit Beruniform 1	] <sup>U</sup>	2	U		'
	DUW10022	Occupational, Safety and Health for	2	0			2
Common Core	DOW 10022	Engineering		U	0	0	
Common Core	DBM10013	Engineering Mathematics 1	2	0	2	0	3
	DBS10012	Engineering Science	2	1	0	0	2
	DJJ10013	Engineering Drawing	1	3	0	0	3
Discipline Core	DJJ10022	Mechanical Workshop Practice 1	0	4	0	0	2
	DJJ10033	Workshop Technology	3	0	0	0	3
		TOTAL		•			18
		SEMESTER 2					
	MPU23052	Sains, Teknologi dan Kejuruteraan Islam *	1	0	2	0	2
C	MPU23042	Nilai Masayarakat Malaysia **		U		U	
Compulsory	MPU24XX1	Kelab/ Persatuan	_	2	0	0	1
	IVIPUZ4AA I	Unit Beruniform 2	0	2			<b>'</b>
Common Core	DBM20023	Engineering Mathematics 2	2	0	2	0	3
	DJJ20053	Electrical Technology	2	2	0	0	3
Dissisting Con-	DJJ20063	Thermodynamics	2	2	0	0	3
Discipline Core	DJJ20073	Fluid Mechanics	2	2	0	0	3
	DJF21012	Manufacturing Workshop Practice 1	0	4	0	0	2
		TOTAL		•		•	17
		SEME STER 3					
0 1	DUE30022	Communicative English 2	1	0	2	0	2
Compulsory	MPU21032	Penghayatan Etika dan Peradaban	1	0	2	0	2
Common Core	DBM30033	Engineering Mathematics 3	2	0	2	0	3
	DJJ30113	Material Science & Engineering	2	2	0	0	3
Discipline Core	DJJ30093	Engineering Mechanics	2	2	0	0	3
	DJJ30122	Computer Aided Design	1	2	0	0	2
Specialization	DJF31022	Manufacturing Workshop Practice 2	0	4	0	0	2
•		TOTAL		1	1	1	17

# DIPLOMA IN MECHANICAL ENGINEERING PROGRAMME STRUCTURE

SEMESTER 4							
Common Core	DJJ40132	Engineering Society	2	0	0	0	2
	DJJ40153	Pneumatic and Hydraulics	2	2	0	0	3
Discipline Core	DJJ30103	Strength of Materials	2	2	0	0	3
	DJJ40182	Project 1	1	0	0	0	2
	DJF41032	Manufacturing Workshop Practice 3	0	4	0	0	2
Specialization	DJF41042	CAD/CAM	0	4	0	0	2
	DJF41052	Manufacturing System	2	0	0	0	2
		Ellective****					
		TOTAL					16
		SEMESTER 5					
Compulsory	DUE50032	Communicative English 3	1	0	2	0	2
Compulsory	MPU22012	Entrepreneurship	1	0	2	0	2
Discipline Core	DJJ50193	Project 2	0	4	0	0	3
	DJF51062	Manufacturing Control	2	0	0	0	2
Specialization	DJF51072	Jix and Fixture Design	1	2	0	0	2
Specialization	DJF51082	Quality Control	2	0	0	0	2
	DJF51092	Tool Design	1	2	0	0	2
		Ellective****					
		TOTAL					15
		SEME STER 6					
	DUT600610	Industrial Training	0	0	0	0	10
							10
	TOTAL CREDIT VALUES 9						95

	ELECTIVE COURSE						
1	DJF42012	Advanced Manufacturing Process	2	0	0	0	
2	DJF52032	Manufacturing Economy	2	0	0	0	
3	DJJ42032	Instrumentation and Control	2	0	0	0	
4	DJJ42022	Industrial Management	2	0	0	0	2
5	DJJ52052	Railway Track System	2	0	0	0	2
6	DJM20032	C Programming	1	2	0	0	
7	DJM40082	Programmable Logic Control	1	2	0	0	
8	DJM40092	Control System	2	1	0	0	
		TOTAL					15
	FREE ELECTIVE COURSE						
1	DUD10012	DESIGN THINKING	1	0	0	1	2

# DIPLOMA IN MECHANICAL ENGINEERING COURSESYNOPSIS & COURSE LEARNING OUTCOME (CLO)

### **COMPULSORY COURSE**

COURSE	CREDIT	SYNOPSIS	CLO
DUE10012 Communicative English 1	2	COMMUNICATIVE ENGLISH 1 focuses on developing students' speaking skills to enable them to communicate effectively and confidently in group discussions and in a variety of social interactions. It is designed to provide students with appropriate reading skills to comprehend a variety of texts. The students are equipped with effective presentation skills as a preparation for academic and work purposes.	CLO1: Participate in a discussion using effective communication and social skills to reach an amicable conclusion by accommodating differing views and opinions (A3, CLS 3b)  CLO2: Demonstrate awareness of values and opinions embedded in texts on current issues (A3, CLS 3b)  CLO3: Present a topic of interest that carries identifiable values coherently using effective verbal and non-verbal communication skills (A2, CLS 4)
MPU24XX1 Sukan/Unit <b>Beruniform</b> 1	1	UNIT BERUNIFORM 1 memfokuskan kepada penguasaan pengetahuan dan ke-mahiran khusus secara holistik bagi men-gukuhkan pembentukan kemahiran in-saniah pelajar yang positif.  SUKAN adalah aktiviti yang mengandungi latihan kemahiran berguna secara rekreasi dan peraturan-peraturan tertentu dalam mengejar kecemer-langan bagi penguasaan pengetahuan dan kemahiran khusus secara holistik bagi mengukuhkan pembentukan ke-mahiran insaniah pelajar yang positif	CLO1: Mempamerkan kemahiran khusus bagi kursus berkaitan (P2, CLS 4)  CLO2: Menunjukkan kepimpinan dan ker-ja berpasukan berdasarkan penguasaan kemahiran dan amalan positif (A3, CLS 3d)

# DIPLOMA IN MECHANICAL ENGINEERING COURSESYNOPSIS & COURSELEARNING OUTCOME (CLO)

### **COMPULSORY COURSE**

ACUBAE LABERIT					
CODE	HOUR	SYNOPSIS	CLO		
MPU23052 Sains, Teknologi dan <b>Kejuruteraan</b> Dalam Islam	2	SAINS, TEKNOLOGI DAN KEJU-RUTERAAN DALAM ISLAM memberi pengetahuan tentang konsep Islam sebagai al-Din dan seterusnya membincangkan konsep sains, teknologi dan kejuruteraan dalam Islam serta impaknya, pencapaiannya dalam tamadun Islam, prinsip serta peranan syariah dan etika Islam, peranan kaedah fiqh serta aplikasinya.	CLO1: Melaksanakan dengan yakin amalan Islam da- lam kehidupan seharian (A2, CLS 4)  CLO2: Menerangkan etika dan profesionalisme berkai- tan sains teknologi dan kejuruter- aan dalam Islam(A3, CLS 5)  CLO3: Menghubungkait minda ingin tahu dengan prinsip syariah, etika dan kaedah fiqh dalam bi- dang sains, teknologi dan kejuruteraan menurut perspektif Islam(A4, CLS 4)		
MPU23042 Nilai Masyarakat <b>Malaysia**</b>	2	NILAI MASYARAKAT MALAYSIA membincangkan aspek sejarah pembentukan masyarakat, nilai-nilai agama, adat resam dan budaya masyarakat di Malaysia. Selain itu, pelajar dapat mempelajari tanggungjawab sebagai individu dan nilai perpaduan dalam kehidupan di samping cabarancabaran dalam membentuk masyarakat Malaysia.	CLO1: Membincangkan sejarah dan nilai dalam pemben- tukan masyarakat di Malaysia(A2, CLS 4)  CLO2: Menerangkan etika dan profesionalisme terhadap konsep perpaduan bagi mening- katkan semangat patriot- isme masyarakat Malay- sia(A3, CLS 5)  CLO3: Menghubungkait minda ingin tahu dengan cabarancabaran dalam membentuk masyarakat Malaysia (A4, CLS 4)		

# DIPLOMA IN MECHANICAL ENGINEERING COURSE SYNOPSIS & COURSE LEARNING OUTCOME (CLO)

### **COMPULSORY COURSE**

COURSE	CREDIT	CVNODCIC	CI O
CODE	HOUR	SYNOPSIS	CLO
Cor		COMMUNICATIVE ENGLISH 2 emphasises the skills required at the work- place to describe products or services as well as processes or procedures. This course will also enable students to make and reply to enquiries and complaints.	CLO1: Describe a product or service effectively by highlighting its features and characteristics that appeal to a specific audience( A3, CLS 3b)
DUE30022 Communicative English	2		CLO2: Describe processes, procedures and instruc- tions clearly by highlight- ing information of con- cern (A3, CLS 4)
sh 2			CLO3: Demonstrate effective communication and social skills in handling enquiries and complaints amicably and professionally (A3, CLS 3b)
MPU21012 Pengajian M <b>alaysia</b>	2	PENGAJIAN MALAYSIA membin- cangkan sejarah dan politik, per- lembagaan Malaysia dan sistem pemerintahan negara, kemasyarakatan dan perpaduan, pembangunan negara dan isu-isu keperihatinan negara. Kur- sus ini adalah bertujuan untuk me- lahirkan graduan yang mempunyai identiti kebangsaan dan semangat patriotisme yang unggul.	CLO1: Menerangkan nilai se- jarah bangsa dan negara di Malaysia (A3, CLS 5)  CLO2: Menghubungkait sikap dan tanggungjawab yang signifikan dengan sistem pemerintahan negara (A4, CLS 5)
zi a			CLO3: Membentuk minda ingin tahu menerusi aktiviti kemasyarakatan atau patriotisme dalam ka- langan pelajar ( A3, CLS 4)

COURSESYNOPSIS&COURSELEARNINGOUTCOME (CLO)

#### **COMPULSORY COURSE**

COURSE	CREDIT HOUR	SYNOPSIS	CLO
DUE50032 Communicative <b>English</b> 3	2	COMMUNICATIVE ENGLISH 3 aims to develop the necessary skills in students to analyse and interpret graphs and charts from data collected as well as to apply the job hunting mechanics effectively in their related fields. Students will learn to gather data and present them through the use of graphs and charts. Students will also learn basics of job hunting mechanics which include using various job search strategies, making enquiries, and preparing relevant resumes and cover letters. The students will develop communication skills to introduce themselves, highlight their strengths and abilities, present ideas, express opinions and respond appropriately during job interviews.	CLO1: Present gathered data in graphs and charts effectively using appropriate language forms and Functions (A2, CLS 3b)  CLO2: Prepare a high impact resume and a cover letter, highlighting competencies and strengths that meet employer's expectations (A4, CLS 4)  CLO3: Demonstrate effective communication and social skills in handling job interviews confidently (A3, CLS 3b)

## DIPLOMA IN MECHANICAL ENGINEERING COURSESYNOPSIS & COURSE LEARNING OUTCOME

(CLO)

#### COMMMONCORE

COURSE	CREDIT		
CODE	HOUR	SYNOPSIS	CLO
DUW10022 Occupational, Safety and Health for Engineering	2	OCCUPATIONAL SAFETY AND HEALTH FOR ENGINEERING course is designed to impart understanding of the self-regulatory concepts and provisions under the Occupational Safety & Health Act (OSHA). This course presents the responsibilities of workers in implementing and complying with the safety procedures at work. Understanding of notifications of accidents, dangerous occurrence, poisoning and diseases and liability for offences will be imparted upon students. This course will also provide an understanding of the key issues in OSH management, incident prevention, Emergency Preparedness and Response (EPR), fire safety, Hazard Identification, Risk Control and Risk Assessment (HIRARC) and guide the students gradually into this multi-disciplinary science.	CLO1: Explain briefly Occupational Safety and Health (OSH) procedures, regulation and its compliance in Malaysia. (C2, PLO1)  CLO2: Initiates incident hazards, risks and safe work practices in order to maintain health and safe work environment. (A3, PLO8)  CLO3: Forms communication skills in a team to respond for an accident action at work-place.(A3, PLO 10)
DBS10012 Engineering Science	2	ENGINEERING SCIENCE course introduces the physical concepts required in engineering disciplines. Students will learn the knowledge of fundamental physics in order to identify and solve engineering physics problems. Students will be able to perform experiments and activities to mastery physics concepts.	CLO1: Use basic physics concept to solve engineering physics problems (C3, CLS 1)  CLO2: Apply knowledge of fundamental physics in activities to mastery physics concept(C3, CLS 1)  CLO3: Perform appropriate activities related to physics concept(P3, CLS 3a)

# DIPLOMA IN MECHANICAL ENGINEERING COURSESYNOPSIS & COURSELEARNING OUTCOME (CLO)

#### COMMMONCORE

COURSE	CREDIT		
CODE	HOUR	SYNOPSIS	CLO
DBM 10013 Engineering Mathematics 1	3	ENGINEERING MATHEMATICS 1 exposes students to the basic algebra including resolve partial fractions. This course also covers the concept of trigonometry and the method to solve trigonometry problems by using basic identities, compound angle and double angle formulae. Students will be introduced to the theory of complex number and concept of vector and scalar. Students will explore advanced matrices involving 3x3 matrix.	CLO1: Use mathematical statement to describe relationship between various physical phenomena.(C3, CLS1)  CLO2: Show mathematical solutions using the appropriate techniques in mathematics. (C3, CLS 3c)  CLO3: Use mathematical expression in describ-
			ing real engineering problems precisely, concisely and logically. (A3, CLS 3b)
Engi		ENGINEERING MATHEMATICS 2 exposes students to the basic laws of indices and logarithms. This course introduces the basic rules of differentiation concepts to solve problems that relates maximum, minimum and calculate the rates of changes. This course discusses integration concepts in order to strengthen	CLO1: Use algebra and calculus knowledge to describe relationship between various physical phenomena.(C3, CLS 1)
DBM20023 Engineering Mathema	3	student's knowledge for solving area and vol- ume bounded region problems. In addition, students will learn application of both tech- niques of differentiation and integration.	CLO2: Solve the mathematical problems by using appropriate and relevant fundamental calculus techniques. (C3, CLS 3c)
tics 2			CLO3: Use mathematical language to express mathematical ideas and arguments precisely, concisely and logically in calculus. (A3, CLS 3b)

# DIPLOMA IN MECHANICAL ENGINEERING COURSESYNOPSIS & COURSELEARNING OUTCOME (CLO)

#### COMMMONCORE

C	CODE	CREDIT HOUR	SYNOPSIS	CLO
	DBM 30033 Engineering Mathematics 3	3	ENGINEERING MATHEMATICS 3 exposes students to the statistical and probability concepts and their applications in interpreting data. The course also introduces numerical methods concept to solve simultaneous equations by using Gaussian Elimination method, LU Decomposition using Doolittle and Crout methods, polynomial problems using Simple Fixed Point Iteration and Newton-Raphson methods. In order to strengthen the students in solving engineering problems, Ordinary Differential Equation (ODE) is also included. In additional, the course also discusses optimization problems by using Linear Programming. It is designed to build students' teamwork and problems solving skill.	CLO1: Demonstrate an understanding of the common body of knowledge in mathematics.(C3, CLS 1)  CLO2: Demonstrate problems solving skills in engineering problems.(C3, CLS 3c)  CLO3: Use mathematical expression in describing real engineering problems precisely, concisely and logically. (A3, CLS 3b)
	Engineering <b>Society</b>	2	ENGINEERING AND SOCIETY focuses on the introduction to professional ethics, theory and philosophy of ethics, values in professional ethics, engineering bylaws and standards, issues in professional ethics and sustainability. It also relates towards IR 4.0 introduction and green engineering.	CLO 1: Implement the roles of engineering profession towards the developing of society and its challenges in globalization (C3,PLO6)  CLO 2: Determine the important of work ethics, bylaws and professionalism in engineering profession. (C4,PLO8)  CLO3: Determine the needs for sustainable and green engineering towards providing the solutions in engineering field. (C4,PLO7)

## COURSESYNOPSIS&COURSELEARNINGOUTCOME (CLO)

#### **DISIPLINE CORE**

COURSE	CREDIT		
CODE	HOUR	SYNOPSIS	CLO
DJJ10013 Engineering Drawing	3	ENGINEERING DRAWING course provides the students with the fundamentals oft echnical drawings and the application Computer Aided Design (CAD) software. For technical drawing, it emphasizes on the practical knowledge of drawing instruments and drawing techniques while for CAD the student will learn to navigate and use the software to create 2D drawing design in engineering. Students shall be able to demonstrate competency in using some standard available features of technical drawing and CAD application to create and manipulate objects or elements in engineering drawing.	CLO1: Apply the fundamentals of technical drawing and features of CAD software in producing engineering drawing. (C3, PLO1)  CLO2: Construct the technical drawing and 2D CAD drawing according to the engineering drawing standards.(P3, PLO5)  CLO3: Propose a project report with following engineering norms and practices in engineering drawing.(A3, PLO8)
DJJ10022 Mechanical Workshop <b>Practice</b> 1	2	MECHANICAL WORKSHOP PRACTICE 1 exposes the students to welding, machining and fitting which involve the use of arc and and gas welding machine, lathe machine, drilling machine, grinding, hand tools, marking out tools, measuring and testing tools. Students are also taught to emphasize on safety procedures and cleanliness in the workshop.	CLO1: Measure finished product using appropriate measurement instruments (P3, PLO5)  CLO2: Perform fitting, welding and machining works according to Standard Operational Procedure (SOP). (P4, PLO5)  CLO3: Demonstrate an understanding of professional ethics, responsibilities and norms of engineering practices according to the workshop safety regulation.(A3, PLO6)

## DIPLOMA IN MECHANICAL ENGINEERING COURSESYNOPSIS & COURSE LEARNING OUTCOME

(CLO)

#### **DISIPLINE CORE**

COURSE	CREDIT HOUR	SYNOPSIS	CLO
DJJ10033 Workshop Technology	3	WORKSHOP TECHNOLOGY provides exposure and knowledge in using hand tools, machine operation such as drilling, lathe, milling and computer numerical control. It also covers on gear measurement and inspection welding process in oxy acetylene, Shielded Metal Arc Welding (SMAW), Gas Tungsten Arc Welding (GTAW) and Gas Metal Arc Welding (GMAW).	CLO1: Apply the knowledge of basic mechanical components and equipment, hand tools and measuring equipment in workshop technology(C3, PLO1)  CLO2: Apply standard practice in operating mechanical tools and component(C3, PLO8)  CLO3: Demonstrate continuous learning and information management skills to complete assigned task(A3, PLO12)
DJJ20053 Electrical <b>Technology</b>	3	ELECTRICAL TECHNOLOGY exposes students to the basic electrical circuit concepts, the application of electromagnetism in electrical machines and transformers. The course focuses on the different types of electrical circuits, the relationship between current and voltage including the resistance. It also provides the skills on the methods of constructing basic circuits and operation of electrical machines and transformers. This course also exposes the students to the demonstration of experiments in Electrical Engineering.	CLO1: Explain the principles and fundamental of electrical circuits, electromagnetism, transformers and electrical machine (C2, PLO1)  CLO2: Solve the problem related to electrical circuits, electromagnetism, transformers and electrical machine (C3, PLO1)  CLO3: Organize appropriately experiments in groups according to the Standard Operating Procedures. (P4, PLO5)
DJJ20063 <b>Thermodynamics</b>	3	THERMODYNAMICS provides knowledge of theory, concept and application of principles to solve problems related to thermodynamics. It emphasizes on concept of non-flow process and flow process, properties of steam, Carnot cycle and Rankine cycle. This course also exposes the students to the demonstration of experiments in Thermodynamics by using the real equipment.	CLO1: Explain fundamentals concept and properties of pure substances in thermodynamics (C2, PLO1)  CLO2: Apply Laws of thermodynamics and it processes (C3, PLO1)  CLO3: Organize appropriately experiments according to the Standard Operating Procedures (P4, PLO5)

## COURSESYNOPSIS&COURSELEARNINGOUTCOME (CLO)

### DISIPLINECORE

COURSE	CREDIT HOUR	SYNOPSIS	CLO
DJJ20073 Fluid Mechanics	3	FLUID MECHANICS provides students with a strong understanding of the fundamentals of fluid mechanics principles related to the fluid properties and behavior in static and dynamic situations. This course also exposes the students to the demonstration at the real equipment of fluid mechanics.	CLO1: Explain the fundamentals of fluid (C2, PLO1)  CLO2: Solve problems related to fluid properties, fluid statics and fluid dynamics(C3, PLO1)  CLO3: Organize appropriate experiments in groups according to the standard operating procedures (P4, PLO5)
DJJ30113 Material Science and Engineering	3	MATERIALS SCIENCE AND ENGINEERING course introduces students a comprehensive coverage of basic fundamentals of materials science and engineering. The course focuses on material structures, properties, fabrication methods, corrosion, thermal processing and material testing mostly of metals and alloys. New fabrication method of powder metallurgy are introduces to student to cater the fabrications of devices, sensors for Industry 4.0 technology.	CLO1: Apply the fundamental of material science to identify the materials, properties, behavior, processes and treatment.(C3,PLO1)  CLO2: Performed appropriate material testing according to the Standard Operating Procedures.(P4, PLO5)  CLO3: Demonstrate the ability to work individually and in groups to complete assigned tasks during the practical work session.(A3,PLO9)
DJJ30093 Engineering <b>Mechanics</b>	3	ENGINEERING MECHANICS focuses on theoretical knowledge in statics and dynamics. This course provides students with fundamental understanding of forces and equilibrium, resultants, equilibrium of a particles and structural analysis. This course also covers kinematics and kinetics of particles. This course also exposes the students to the demonstration of experiments in Engineering Mechanics.	CLO 1:solve problems related to static and dynamics based on the concepts and principle of engineering mechanics (C3, PLO 1)  CLO 2:analyze engineering related problems based on fundamentals of static and dynamics(C4, PLO 2)  CLO 3:organize appropriately experiment in groups according to Standard Operation Procedures (P4, PLO 5)

### COURSESYNOPSIS & COURSE LEARNING OUT COME

(CLO)

#### **DISIPLINE CORE**

COURSE	CREDIT	SYNOPSIS	CLO
CODE	поок	311107313	CLO
DJJ30122 Computer Aided Design	2	COMPUTER AIDED DESIGN exposes the students to the fundamentals and principles of 3D drawing using 3D CAD software. Students also equip with various method of creating a solid model using extrude, revolve, swept, assembly, simulation and animation. Hands-on exercises drawing of mechanical engineering will also be covered in this course.	CLO1: Apply CAD commands in order to produce engineering drawing. (C3, PLO1)  CLO2: Construct 3D drawing of Mechanical Components according Drawing Standards.(P4, PLO5)  CLO3: Demonstrate a presentation with following technical standard Communication.(A3, PLO10)
DJJ40153 Pneumatic & Hydraulics	3	PNEUMATICS & HYDRAULICS provides knowledge and understanding to the importance of pneumatics and hydraulics circuits, equipment and design along with its usage in the industry.	CLO1: Analyze the basic concept and function of pneumatics and hydraulics system. (C4,PLO2)  CLO2: Construct pneumatic, electropneumatic and hydraulic circuit according to assigned tasks. (C5, PLO3 & P4, PLO4)  CLO3: Demonstrate understanding of engineering norm and practices in pneumatics and hydraulics during practical work sessions. (A3, PLO8)
DJJ40182 Project 1	2	PROJECT 1 prepares students with basic skills knowledge in preparing research proposal and a well written paperwork. This module emphasize on personal development in preparing a good presentation.	CLO1: Organize research or project systematically. (C5)  CLO2: Demonstrate good communication skill of oral presentation in group. (A3)  CLO3: Demonstrate continuous learning and information management skill while engaging in independent acquisition of new knowledge and skill to develop a project. (A3)

## COURSESYNOPSIS&COURSELEARNINGOUTCOME (CLO)

#### **DISIPLINE CORE**

	CREDIT HOUR	SYNOPSIS	CLO
DJJ50193 Project 2	3	PROJECT 2 introduces the students to the concepts of conducting a design or case study. The students select a project, list the project's needs, the processes involved, cost estimation, project schedule by applying appropriate methodology in the project planning. It also involves project implementation, project report and presentation	CLO1: develop creative solution to solve the problems in the project design or case study (C5, PLO3)  CLO2: organize the selected design or case study based on the project planning (P5, PLO4)  CLO3: demonstrate good communication skills of presentation in group (A3, PLO6)  CLO4: demonstrate ability to lead a team to complete assigned project during practical work sessions (A3, PLO7)  CLO5: demonstrate awareness of man- agement, business practices and entrepreneurship related to prod- uct of project (A3, PLO9)  CLO6: demonstrate awareness of social responsibility in practical work procedure and practices (A3, PLO10)

COURSESYNOPSIS&COURSELEARNINGOUTCOME (CLO)

COURSE	CREDIT		
CODE	HOUR	SYNOPSIS	CLO
DJF21012 Manufacturing Workshop Practice 1	2	MANUFACTURING WORKSHOP PRACTICE 1 exposes the students to the fundamental of manufacturing processes, industrial environment, cultural issues and hands on experiences. This course enables students to apply knowledge and develop required technical skills on sand casting, conventional machining and TIG/MIG welding. The workshop practice helps the students to practice appropriate safety procedures and standard operation on completing mini project and practical task. The practical skills also cover the organizational and housekeeping activity, schedule maintenance, planning skills, supervising design, inspecting and testing welding task in order to meet the quality requirement.	CLO1: Build a project using casting, TIG and MIG welding process based on standard operational procedures and safety. (P3, PLO5)  CLO2: Perform direct indexing opera- tion using indexing head at- tachment in milling machine processes.(P4, PLO5)  CLO3: Demonstrate an understanding of the responsibilities, societal, health, safety, legal and cultur- al issues during practical work session.(A3, PLO6)
DJF31022 Manufacturing Workshop <b>Practice</b> 2	2	MANUFACTURING WORKSHOP PRACTICE 2 exposes the students to the fundamental of manufacturing processes, industrial environment, cultural issues and hands-on experiences. This course enables students to apply knowledge and develop required technical skills on CNC machine, conventional machining, surface grinding machine and TIG and MIG welding. The workshop practice helps the students to practice appropriate safety procedures and standard operation on completing mini project and practical task. The practical skills also cover the organizational and housekeeping activity, schedule maintenance, planning skills, supervising design, inspecting and testing welding task in order to meet the quality requirements.	CLO1: Build a project using CNC machine, TIG and MIG welding process based on standard operational procedures and safety. (P3, PLO5)  CLO2: Perform contouring cutting operation using rotary table attachment in milling machine processes. (P4, PLO5)  CLO3: Demonstrate an understanding of the responsibilities, societal, health, safety, legal and cultural issues during practical work session.(A3, PLO6)

# DIPLOMA IN MECHANICAL ENGINEERING COURSE SYNOPSIS & COURSE LEARNING OUTCOME (CLO)

COURSE	CREDIT HOUR	SYNOPSIS	CLO
DJF41032 Manufacturing Workshop Practice 3	2	MANUFACTURING WORKSHOP PRACTICE 3 exposes the students to develop knowledge and skills in Robot Programming and Application, Programmable Logic Control, Additive Manufacturing and Plastic Processing. Robot Application helps the students to learn about programming, hands-on training and robot application. Students will also learn about creating a simple program using PLC which is widely used in manufacturing and mechanical processes. The Additive Manufacturing will focus on designing complex design shapes which involves in modifying and completing design of a prototype. Plastic processing process helps the students to understand the basic principle of the plastic manufacturing processes.	CLO1: Manipulates robot programming and PLC programming process.(P3, PLO5)  CLO2: Perform mini project using additive manufacturing and plastic processing process.(P4, PLO5)  CLO3: Demonstrate an understanding of professional ethics, responsibilities, norms and practices during practical work session. (A3, PLO8)
DJF41042 CAD/CAM	2	CAD/CAM explains the theory and basic of coding languages, structures and the use of CAD/CAM systems for generating and verifying tool path. The students will be use CAD/CAM software to demonstrate the integration between CAD and CAM operation that includes design an object, produce a code and simulate the tool path for machining operation prior to the machining process and also generate NC part programming. Students also enables to build a project from NC part programming using CNC milling or lathe machine.	CLO1: Calibrates machining code (G and M code) from CAD/CAM software to plan and devise holes process and milling/lathe project.(P3, PLO3)  CLO2: Build a project using CNC milling or lathe machine by utilizing related CAD/CAM simulation software. (P4, PLO5)  CLO3: Demonstrate continuous learning and information manage- ment skill while engaging in independent acquisition of new knowledge and skill to develop a project.(A3, PLO12)

COURSESYNOPSIS&COURSELEARNINGOUTCOME (CLO)

COURSE	CREDIT HOUR	SYNOPSIS	CLO
DJF41052 Manufacturing System	2	MANUFACTURING SYSTEM explains the terminologies and concepts that are necessary in the learning of manufacturing system. It provides knowledge regarding fundamental of manufacturing system, industrial robotics, process layout, material handling systems and Lean system.	CLO1: Apply the basic concepts of manufacturing system, robotic in manufacturing, process analysis, process layout and material handling system.(C3, PLO2)  CLO2: Investigate problem solving in Lean system.(C4, PLO4)  CLO3: Demonstrate good communication skills in engineering society.(A3, PLO10)
DJF51062 Manufacturing <b>Control</b>	2	MANUFACTURING CONTROL provides knowledge about basic principles and concept on managing an organization and major levels in manufacturing planning and control system (MPC) which will help students in making forecast, production plan, control production and manage inventory. This course also gives knowledge about production scheduling. It also includes knowledge in managing MRP system (material management), production scheduling and inventory management.	CLO1: Attain the concept and application of Manufacturing Forecasting, Production Scheduling, Inventory Control, Productivity and Capacity Planning. (C3, PLO2)  CLO2: Integrate Material Requirement Planning (MRP) and inventory control for manufacturing process controlling activities.(C4, PLO4)  CLO3: Adopt project management framework to develop a Material Requirement Planning (MRP) according to inventory management.(A3, PLO11)

COURSESYNOPSIS&COURSELEARNINGOUTCOME (CLO)

COURSE	CREDIT		
CODE	HOUR	SYNOPSIS	CLO
DJF51072 Jig and Fixture <b>Design</b>	2	JIG AND FIXTURE DESIGN covers basic production needs in industry. The topics taught includes types and functions of jigs and fixtures, supporting and locating, clamping and work holding principles, design economics, designing and constructing plate jig and plate fixtures. This course also provides knowledge in management, sustainability and manufacturing systems.	CLO1: Apply the concepts and principles of jigs and fixtures in design. (C3, PLO2)  CLO2: Calibrate the 3D design by using CAD/CAM software to plan and devise mini project. (P4, PLO3)  CLO3: Demonstrate convictions towards environment and sustainability to complete assigned tasks during mini project sessions.(A3, PLO7)
DJF51082 Quality Control	2	QUALITY CONTROL provides knowledge on basic principle and concept of quality including statistical method in controlling products quality or services. This course also emphasizes on the application of Control Chart and Quality Control tools and also explains the quality improvement technique.	CLO1: Apply the relation of statistics and quality management system in understanding of quality control and their application tools.(C3, PLO1)  CLO2: Determine the related quality tools and techniques to control the quality of products or services based on case study.(C4, PLO2)  CLO3: Demonstrate ability to work in team to complete the assigned tasks. (A3, PLO9)

# DIPLOMA IN MECHANICAL ENGINEERING COURSESYNOPSIS & COURSELEARNING OUTCOME (CLO)

COURSE	CREDIT	SYNOPSIS	CLO
DJF51092 Tool Design	2	TOOL DESIGN exposes the students to the knowledge of datum concept, geometric tolerances and fundamentals to design tool based on clamping and locating principle. The topics also covers the principle of tool applications in metal and non-metal process. All the topics discussed will enable the students to plan and identify the use of tooling. They will also be exposed to the application of tooling in related industries.	CLO1: Apply appropriately the concepts of tool design method and tooling material selection in designing tools.(C3, PLO2)  CLO2: Perform the simulation of mould, tool and die design using CAD/CAM software. (P4, PLO3)  CLO3: Demonstrate conviction towards environment and sustainability to complete assigned tasks during practical work sessions.(A3, PLO7)

# DIPLOMA IN MECHANICAL ENGINEERING COURSE SYNOPSIS & COURSE LEARNING OUTCOME (CLO)

#### **ELECTIVES**

COURSE	CREDIT	SYNOPSIS	CLO
DJF52032 Manufacturing Economy	2	MANUFACTURING ECONOMIC provides knowledge and understanding for students on economy aspect which includes concepts, categories, factor of supply and demand, basic element and characteristics of cost and decision involve in manufacturing process. This course also focuses on fixed cost, variable cost, direct and indirect cost, actual cost and break-even analysis which leads towards eliminating the wastage in manufacturing.	CLO1: Apply knowledge to identify and classify of fixed cost, variable cost, direct and indirect cost which contribute to total cost in production.(C3, PLO2)  CLO2: Analyze correctly the actual cost and break-even analysis for decision making process. (C4, PLO4)  CLO3: Demonstrate ability to manage project including financial aspect for the task assigned. (A3, PLO11)



#### **ACCIDENTS**



#### Steps to be taken if accidents occur:

- Students could get medical treatment from Public or Private Hospital
- Academic Advisor/Student should inform the details of the accident to the
  - Student Affairs Department within 5 days from the date of occurrence.
- The Student Affairs Department will inform the insurance company within 24 hours from the date of report received.
- ✓ Insurance Claim Form will be given to the student for claim purpose.
  - A completed form with supporting documents should be submitted to the Student Affairs Department for futher process by the insurer.



#### The supporting documents for the claim:

Acopy of MyKad/IC

Studentcard

A copy of relation document (birth certificate)

Acopy of Police Report/Factory etc.

The Doctor's / Medical Report / Post Mortem

Burial permit (applicable for death claim)

Driving license (death causes by accident)

A copy of death certificate (applicable for death claim)

Others document (if need)



#### **FINANCIAL AID**

Scholarships Yayasan-yayasan Negeri Jabatan Hal Ehwal Orang Asli (JHEOA)



#### Loans

Perbadanan Tabung Pendidikan Tinggi Malaysia (PTPTN)

Tabung Pinjaman Pendidikan Kementerian Pengajian Tinggi Malaysia (KPT)

PMS provides its community with a wide range of facilities for fitness and leisure activities. The facility provides a comfortable environment for both students and staff to relax and stay fit.

## DIPLOMA IN MECHANICAL ENGINEERING SPORTS & CULTURAL

List of Recreational Facilities & Other Amenities are as in table below:

NO.	RECREATIONAL AND FACILITIES AND OTHERS AMENITIES	QUANTITY
1	Football Field	1
2.	Rugby Field	1
3.	Netball Court	4
4.	Basketball Court	2
5.	Volleyball Court	4
6.	Tennis Court	4
7.	Futsal Court	2
8.	Badminton Court	8
9.	Gymnasium	1
10.	Archery equipment	4
11.	Tennis Table	5
12.	Sport Complex	1
13.	Squash Court	2
14.	Swimming Pool	1
15.	Wood Ball equipment	10
16.	Golf Equipment	2
17.	Synthetic Track	1
18.	Music equipment	6 Guitar / 1 Drum set / Nasyid Instrument Set
19.	Kayaking equipment	14
20.	Hockey Field	1
21.	Mountain Bike	6
22.	Takraw Court	4
23.	Petanque Court	2

## DIPLOMA IN MECHANICAL ENGINEERING UNIT OF PSYCHOLOGY & CAREER (UPK)

Unit of Psychology & Career Polytechnic Muadzam Shah (UPK PMS) is the unit responsible for providing effective services to students in particular to the process of enrichment and development expand along with the students' academic development. This unit consists of a Career in Psychology Officer assisted by Guidance & Counseling Department Coordinator appointed by the respective department heads. This unit is responsible for implementing the terms of reference as follows:

- 1. Managing Individual Counseling Services
- 2. Managing Group Counseling Services
- 3. Managing Career Counseling Services
- 4. Managing Lecture
- 5. Managing Study Visit
- 6. Managing Control Workshop/Course
- 7. Managing Exhibition
- 8. Managing PRS Polytechnic Training
- 9. Managing the dissemination of Units of Psychology and Career

NO	FACILITIES	
1	Individual Counseling Room- 2	
2	Discussion / Group Counseling Room - 1	

## DIPLOMA IN MECHANICAL ENGINEERING ACADEMIC ADVISOR

#### ROLEOFANACADEMICADVISOR

Academic advising is an essential element of the educational process. The academic advisor is a member of the teaching staff who will be guiding students on academic matters throughout their tenure in the polytechnic.

#### The role an academic advisor:

- Assists the student in obtaining a well balanced education and in interpreting polytechnic policies and procedures. The academic advisor approves the students' academic schedules each semester
- Advise the students on the courses she/he should take during a particular semester.
  - Will inform the students about the pre requisites and the minimum or maximum number of credit hours a student is eligible to take.

    Will provide the information about the students GPA, CGPA etc.



#### **ASSESSMENT**

#### **GRADING POINT SYSTEM**

- Under Polytechnics' assessment system, student's performance is being measured on the basis of quantitative method and being known as Grading Point System (GPS).
- In the Grading Point System, there are measures to evaluate student's performance:

#### GRADE POINT AVERAGE (GPA)-PNM

- The average grade of a student for a given semester is being computed by taking the sum of the courses' credit hours and grade point divided by the total credit hours taken in that semester.
- Formula: GPA = <u>Total credit hours x Grade point</u>

  Total credit hours taken in that semester

#### CUMULATIVE GRADE POINT AVERAGE (CGPA)-HPNM

- The sum of the courses' credit hours and the grade point for all courses taken in all semesters, divided by the total credit hours taken in all semesters.
- Formula: CGPA = <u>Total credit hours x Grade point in all semester</u>

  Total credit hours taken in all semester



#### **ASSESSMENT**

#### **GRADING SYSTEM**

A student will be evaluated based on the following mark scales, grades and grade points as being outlined in Table below:

Mark Scale	Grade Point	Grade	Status
90 – 100	4.00	A+	High Distinction
80 - 89	4.00	Α	Distinction
75 – 79	3.67	A-	Credit
70 – 74	3.33	B+	Credit
65 – 69	3.00	В	Credit
60 – 64	2.67	B-	Pass
55 – 59	2.33	C+	Pass
50 – 54	2.00	С	Pass
45 – 49	1.67	C-	Pass
44 – 46	1.33	D+	Pass
40 – 43	1.00	D	Pass
30 – 39	0.67	E	Fail
20 – 29	0.33	E-	Fail
0 – 19	0.00	F	Fail

#### **COURSE CREDIT HOUR**

Total credit hours taken by students are in between 12 to 20 credit hours every semester which have been stated in the Curriculum Document and Program Structure.

A minimum total credit hours shall be fulfilled before the students are qualified to be awarded a Diploma (including advanced diploma) which has also been stated in the curriculum document and program structure.

#### **ASSESSMENT**

#### **REGISTER COURSE**



Students must register within fourteen days (14) of the commencement date of each semester.



Students should get an advice from the Academic Advisor and get approval from the Head of Commerce Department before registering the courses.



Students should register the repeated course/s in the current semester if that particular course/s being offered except, there was undue circumstances. Therefore, students must get an approval first from the Head of Commerce Department.



If students fail to register the repeated course/s or any course/s that should be taken in the particular semester



The student will be given Grave F with the grade point equivalent to 0.00 for that particular course; and



The student will be assumed as has already taken the course and failed

#### **ADD COURSE**

·Course adding can be done on the 3rd until the 6th week of an academic session. Students should get an advice from the Academic Advisor and obtain an approval from the Head of Commerce Department.

#### **DROP COURSE**

- Students are allowed to drop the course with one condition that the students' credit hours are not less than 12 hours.
- · Course's dropping can be done on the 3rd until the 6th week of an academic session. Students should get an advice from the Academic Advisor or the Head of Program, and obtain an approval from the Head of Commerce Department.

#### **REPEAT COURSE**

Student who fails two or more courses in previous semester is required to repeat that particular course/sin any semester after getting confirmation from the Examination Board.

#### **ASSESSMENT**

#### **ASSESMENT RESULT CATEGORY**

·Assessment result for each semester can be categorized into:

#### **Pass status**

1.Student who obtains a CGPA (Cumulative Grade Point Average) equivalent to or more than 2.00.

#### **Conditional pass status**

1.Student who obtains a CGPA (Cumulative Grade Point Average) equivalent to or more than 1.60 and less than 2.00.

#### **Fail status**

- 1.Student who obtains a CGPA (Cumulative Grade Point Average) less than 1.60.
- 2. Student who obtains a GPA (Cumulative Grade Point Average) less than 1.00 except for final semester student and part-time student.
- 3. Student who fails in any courses for three times including the special final examination.
- 4.Student who obtains conditional pass status for three times consecutively.
- 5. Student who fails Training Industry for two times consecutively.
- 6. Student who exceeds the maximum period of study.

#### **GRADUATE**

#### CRITERIA TO GRADUATE UNDER NEW GRADING SYSTEM

A student will graduate from his/her studies for a program if he/she fulfills the criteria below:

I. Pass all courses under a program;

II. Obtain a CGPA (Cumulative Grade Point Average) equivalent to or more than 2.00;

III. Obtain sufficient total credit hours for a program;

IV. Student who obtain the minimum passing grade (C-, D+ and D) is allowed to repeat the course only once to improve their grade for the next semester including the short semester. Only the higher grade calculation will be taken into the result without adding the credit hour.

V. Fulfill all program's requirement and certified by the Lembaga Peperiksaan.

#### **PROGRAM DURATION**

·Duration of a full-time program are as follows:

#### Advanced Diploma (for Diploma graduate)

- ·Minimum is four (4) semesters
- ·Maximum is eight (8) semesters

#### **Diploma**

- ·Minimum is five (5) semesters
- ·Maximum is nine (9) semesters
- Student that has been charged disciplinary action (will be suspended under Act 174) is included in the duration of study.
- The period of deferment that has been approved by the Director of Polytechnic will not be computed as part of the period of study.

#### **ALUMNI**

The alumniassist students preparing for their professional future through:

- Their own success stories
- Career Information
- Seminars/Talks on career

Alumni/polytechnic graduates are expected to provide their feedback through the Tracer Study which is carried out annually. 85% of polytechnic graduates take part in this Tracer Study in order to provide their feedback pertaining to the curriculum taught and their mandatory 6-month

Industrial experience. All these Input serves provide the basis for curriculum development, achievement of learning outcomes and future programs.

 $\cdot Details\, of\, Alumni\, of\, Politeknik\, Muadzam\, Shah\, are\, as\, follows:$ 

Address: PERSATUAN ALUMNI POLITEKNIK MUADZAM SHAH

Politeknik Muadzam Shah Lebuhraya Tun Abdul Razak

26700 Muadzam Shah Pahang Darul Makmur

No Telefon: 09-4502005 No. Faks: 09-4502009

Website: https://pms.mypolycc.edu.my/

## DIPLOMA IN MECHANICAL ENGINEERING INDUSTRIAL TRAINING

#### INTRODUCTION TO INDUSTRIAL TRAINING

Industrial Training (LI) is part of the curriculum requirements that must be fulfilled by the students before they are awarded with Diploma from Polytechnic. Diploma students will undergotheir LI in last semester.

Duration of the LI is 20 weeks where the students are spreads to selected firms and organizations all over the country. LI programme will be conducted on December and June session every year. Before the students are allowed to undergo the LI, they should pass all the course in programme structure.

#### **PREPARATION FOR INDUSTRIAL TRAINING**


Once eligible, the students need to follow proper procedures for the LI. Each student must attend the LI Preparation Briefing by Industrial Training Unit. The students are required to apply for LI placement from the firms or organizations that offered LI via the Industrial Training Officer of Department (PLIJ) respectively. It is advisable that the LI should be relevant to the students' academic courses of study.

The following documents will be issued by the PLIJ to be used in the application for a placement in the firms or organizations:

· Industrial Training Application Letter/Surat Memohon Tempat Latihan Industri-that has Polytechnic's letterhead

Reply Form/Borang Jawapan - that has to be submitted to the firms/organizations

Training/Train-The-Trainer



organization must recognize the need for ongoing, results-driven training and coaching programs that help to keep its people both knowledgeable and up-to-date. This ensures that individuals and teams are able to perform their work technically and also work together in optimal ways from a human perspective, and readily deal with the fast-changing challenges that they face every day. Often, busy line managers don't ask questions about development and as a result, well-intentioned training can miss its mark or fail to deliver its expected benefits. For this reason, leaders need to pay greater attention to the training professional and to their knowledge and expertise in finding and delivering the right kind of programs.

o stay efficient, effective, competitive, productive and profitable, the successful

## DIPLOMA IN MECHANICAL ENGINEERING INDUSTRIAL TRAINING

#### **DURING INDUSTRIAL TRAINING**

The confirmation of the LI attachment is done when the students submit the following documents for verification purpose on the registration of the LI day at each respective firms/organizations:

- ·Letter of Report Duty/Surat Lapor Diri-that has Polytechnic's letterhead
- ·Polytechnic Student's ID card/Kad Pelajar
- ·Reflection Journal
- ·Self Confirmation Card/Kad Pengesahan Lapor Diri
- · Student Information Card & Location Plan/ Kad Maklumat Pelajar & Pelan Lokasi

An academic supervisor will be assigned to each of the students. The academic supervisor (or representative) will visit the students at the firms/organizations during the LI and thus, will be evaluated:

- · My Internship Reflection
- ·Reflection Journal
- ·Draft of Industrial Training report
- ·Student Recommendation/suggestion about the training

#### **COMPLETION OF INDUSTRIAL TRAINING**

After completing the six months of LI, the students are required to reregister to the Polytechnic with:

- ·End of Training Confirmation Letter from firms/organizations
- ·LIPerformance Assessment by firms/organizations (Practical Task form & Reflective Journal form)
- · Reflection Journal
- ·Final Report on Industrial Training
- ·Present about the training to the polytechnic evaluation panel

## DIPLOMA IN MECHANICAL ENGINEERING CONCLUSION

**Student study guide** book for Diploma in Mechanical Engineering (Manufacturing) contains all important information to guide student from beginning until the end of studies. It contains Course Learning Outcomes (CLO), Programme Learning Outcome (PLO), synopsis each course and complete program structure for students to plan and complete their studies successfully. Student Study Guide functionally well to be the main guidance to the students during their study period to help them to understand the structure of the programme and allow the early preparation for proper planning in their study at PMS.

#### STUDENTSTUDYGUIDEBOOK

#### **EDITORIAL TEAM**

#### LEAD EDITOR:

**KHAIRIL BIN CHE MAT** 

#### **EDITOR MEMBER:**

IZYANDAYANA BINTIJONID NURUL IZZAH BINTI ABD RAZAK MOHD HALIM BIN YAKOP AHMAD RAZIF BIN ABDUL HAMID



